

Introduction to: ClassMate Student Portal



SPECIALIZED STUDENT SOLUTIONS | STUDENT INFORMATION | FINANCIAL MANAGEMENT | SCHOOL NUTRITION

Overview



- Website Address
- Student Portal Login
- Student Attendance
- Student Discipline
- Student Grades
- Student Schedule
- Logout









Student Portal: Access



The ClassMate Student Portal is a secure site that allows Student to easily access important information on your Student Profile. You must have an internet connection to use the Student Portal. Contact your CTE Administrator with any questions.

Getting Started

- Using your computers Internet Browser, access your internet homepage
- In the address field type:

https://portals.classmate.net/sp/ctcname

The CTC name you will use in the URL will be provided by your CTE











Student Portal URL Access



The ClassMate Student Portal Welcome Page

- Authorized Students can Login
- A Customized Message from the CTC is displayed



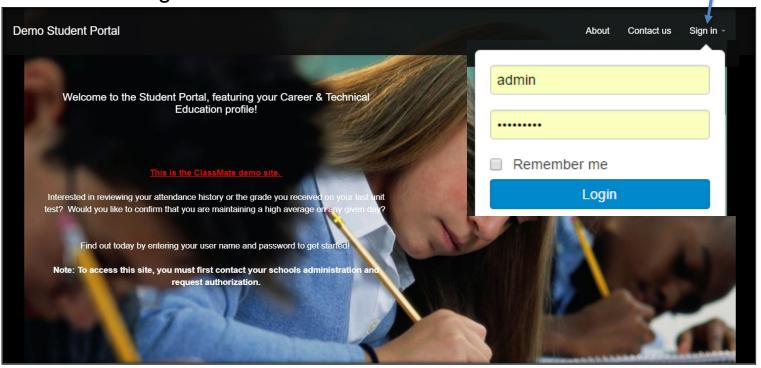


Student Portal Login



Logging In

- At the right corner of the screen click Sign In
- Enter the User Name provided to you
- Enter the password provided to you
- Click Login





Student Portal: Student Views



Student Views

- There are 5 student views to choose from:
 - Attendance
 - Grades
 - Discipline
 - Schedule
 - Reports
- Click on a student view icon to view student details





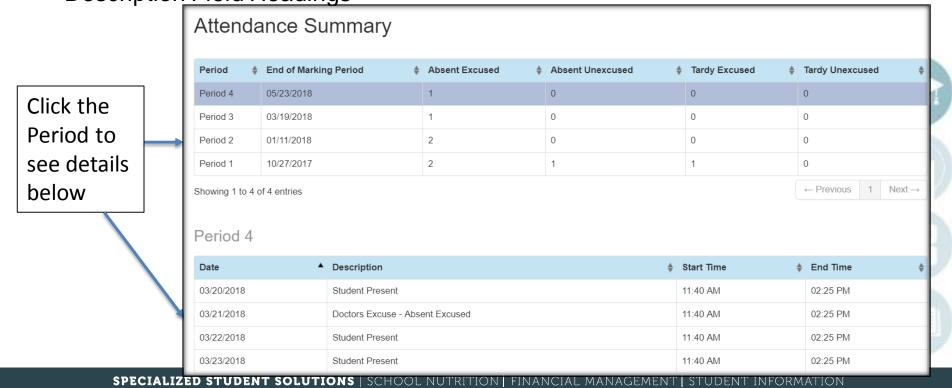
Student Portal: Attendance View



Viewing Student Attendance

- The attendance view provides an attendance summary along with details for a specified marking period.
- By clicking on a Marking Period, you can view the details of the attendance.

 You can sort by the date and attendance condition by clicking on Date and Description Field Headings



Student Portal: Grades View



Viewing Student Grades



Selecting a Course

Use the Course Name
 Drop Down box to select a course to view



Teacher Contact

 Teacher contact Cosmetok information may be available if provided by the CTC



□ Teacher Contact: Ms. Carrie Reinhart(email: creinhart@gmail.com)







Student Portal: Grade Details

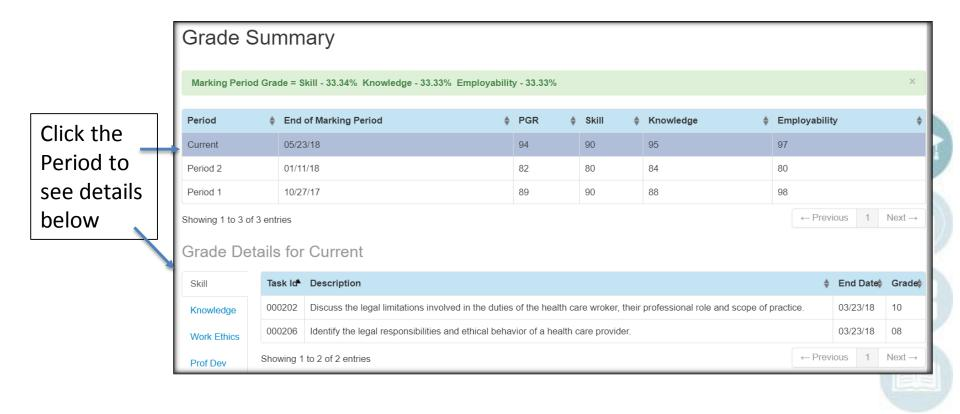


Grade Summary

The Grade Summary shows Marking Period grades and Current (to date) grades

Grade Details

Grade Details are provided for Skill, Knowledge and Work Ethic Grades



Student Portal: Skill Grade View



Skill Grade View

- A skill grade assesses hands-on practical tasks
- Task ID's, Descriptions, Dates and Grades can be viewed

Grade Details for Period 1							
Skill	Task Id	Description	\$	End Date	*	Grade	•
Knowledge	000102	Keeps all tools in school and in a clean and orderly condition II		09/23/15		08	
Work Ethics	000103	Keeps all tools in school and in a clean and orderly condition III		09/23/15		07	
	000302	Perform a professional shampoo and rinse II		09/23/15		10	
	000303	Perform a professional shampoo and rinse III		09/23/15		10	









Student Portal: Knowledge View



Knowledge Grade View

- A knowledge grade assesses a student's understanding of basic theory
- Activity ID's, Activity Names, Dates and Grades can be viewed

Grade Deta	Details for Period 1							
Skill	Date	Activity Name	Possible Points	Grade \$				
Knowledge	09/23/15	Math Warm-up sheets: Week of 9/8/14	10	10				
Work Ethics	08/12/15	Facials	100	97				
	09/23/15	Skin Structure and Growth	100	100				
	09/23/15	Skin Disorders and Diseases	100	100				
	09/24/15	Color Wheel Quiz	100	100				
	09/16/15	Skin Disease and Disorder Test	100	95				
	09/23/15	Paraffin Wax Quiz	100	82				



Student Portal: Work Ethics View



Work Ethics View

- A Work Ethics grade assesses a student's employability attributes, including punctuality, proper attire, communication and teamwork skills.
- Work ethics grades are displayed in a real-time environment.
- If the teacher wrote a comment for the student it would display in the Comments column.

	Grade Details for Period 1						
ı	Skill	Date A	Comment -	Grade	Attend Description		
1	Knowledge	08/06/15		10	Student Present		
1	Work Ethics	08/07/15		10	Student Present		
1		08/10/15		10	Student Present		
1		08/11/15		10	Student Present		
ı		08/12/15		10	Student Present		
l		08/13/15		10	Student Present		









Student Portal: Discipline View



Discipline View

 The Discipline View displays the Date, Discipline Name, Course and Action Taken







Student Portal: Schedule View



Schedule View

The schedule view displays the student's current schedule





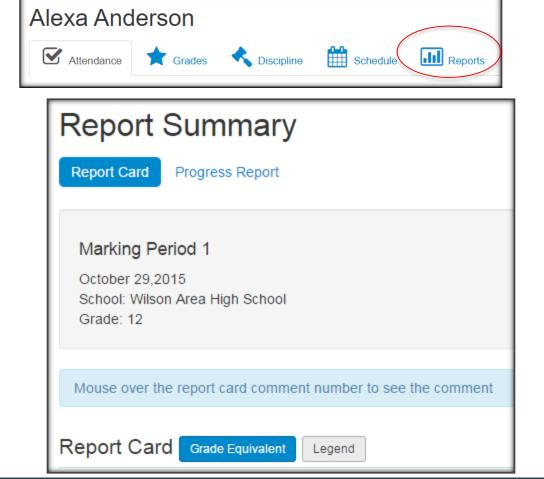


Student Portal: Reporting View



Reporting View

 The Reporting view allows the Student to view <u>submitted</u> Progress Reports and Report Cards

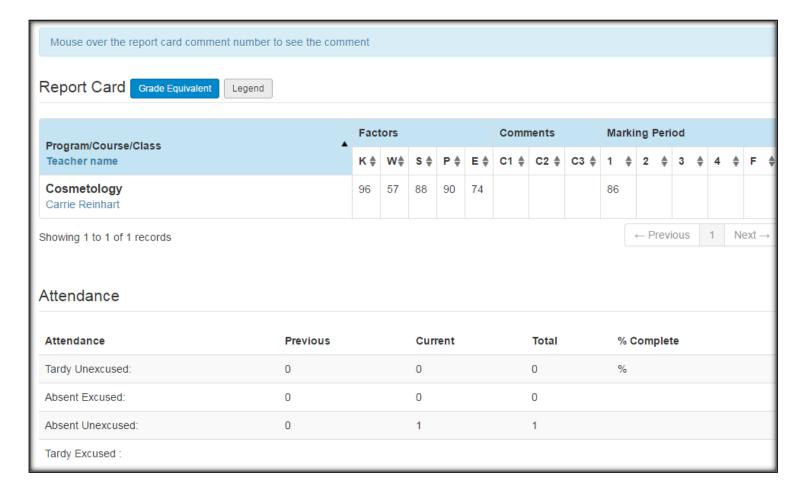




Student Portal: Reporting View

HARRIS School Solutions

Report Card View





Student Portal: Reporting View

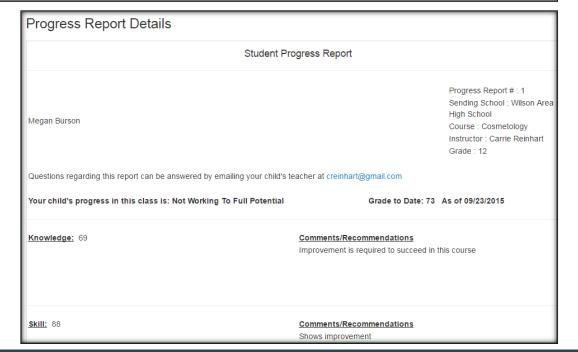


Progress Report View

Select a Progress Reporting Period to view the Submitted Progress Report



View of Progress Report:





Student Portal: User Account Options

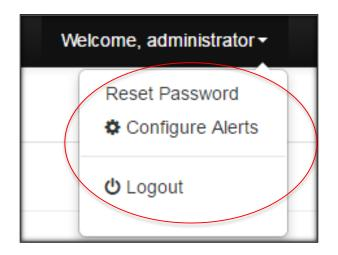
HARRIS School Solutions

Using User Account options

In the top right hand corner, you have some options for your user account:

- Configure /Set up Email Alerts
- Reset your password
- Logout

To set Email alerts regarding your profile, select Configure Alerts











Student Portal: User Account Options



Welcome, administrator ▼

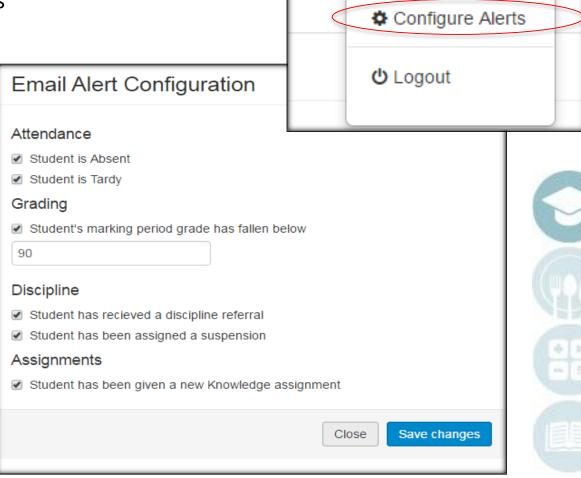
Reset Password

Using User Account options

To set Email alerts regarding your profile, select Configure Alerts

Identify any Alert you would like to receive by checking the box next to the alert.

For grading – you can set a marking period grade threshold.





ClassMate

855-984-1228 Help Desk:
Option 1
www.classmate.net

SPECIALIZED STUDENT SOLUTIONS | STUDENT INFORMATION | FINANCIAL MANAGEMENT | SCHOOL NUTRITION